

Transformation Overview of the KZN Gaming and Betting Industry



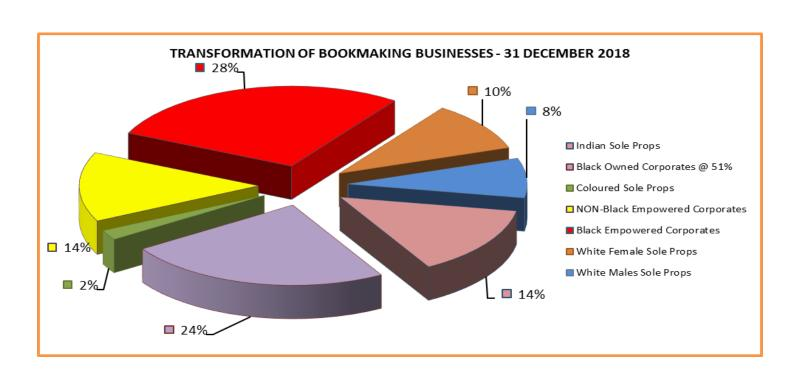


BOOKMAKING INDUSTRY: OWNERSHIP STATISTICS

Ownership participation" by black persons in the industry.

In 2018/19 (as at 31 December 2018): The total ownership is held as follows:

- White male Sole Props 8%
- White female Sole Props 10%
- White Owned Corporates 14%
- Black Owned Corporates @ 50%+ 24%
- Black Empowered Corporates @ 26% 28%
- Coloured Sole Props 2%
- Indian Sole Props 14%



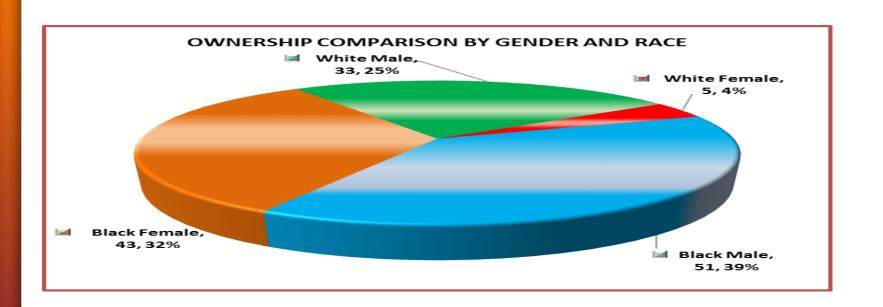
BOOKMAKING INDUSTRY: GENDER BREAKDOWN

The graphs below depict the increase in "Black women" participation in the industry since 2013.

In 2018/19 [as at 31 December 2018]

Gender ownership participation breakdown is as follows:

- White males 33,25%
- Black males 51.39%
- White women 5.4%
- Black women 43.32%

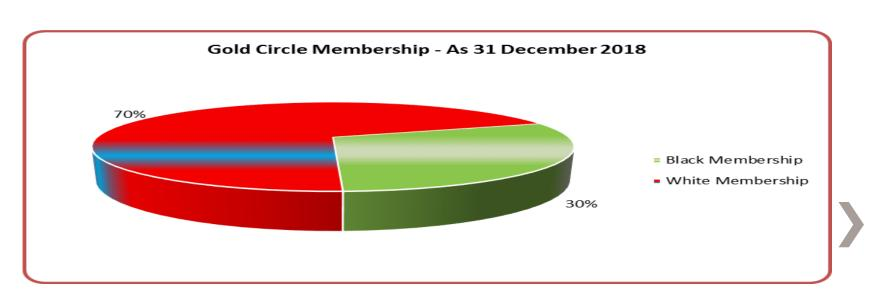


TOTALISATOR AND RACECOURSE OPERATORS: OWNERSHIP / MEMBERSHIP STATISTICS

The statistics below reflect the ownership of Totalisators and racecourse operators and the pie charts, the comparative membership statistics of Gold Circle.

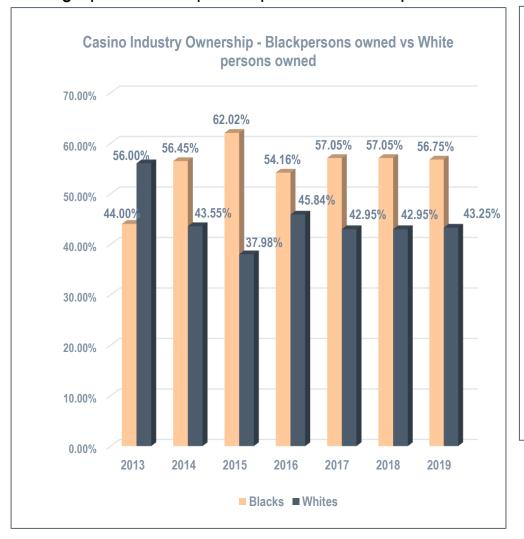
There are currently 2 Totalisator and 2 Racecourse Operator licensees, namely, Gold Circle and Ithotho.

- Ithotho has a 26% HDI ownership.
- Gold Circle Racing Club as the single shareholder of the company, Gold Circle (Pty) Ltd, comprises of 856 members, broken down as follows:
- 12 Africans 1%
- 13 Coloureds 2%
- 232 Indians 27%
- 599 Whites 70%



CASINO INDUSTRY: OWNERSHIP STATISTICS

The graph below depicts reported ownership statistics within the casino industry.



In 2018/19:

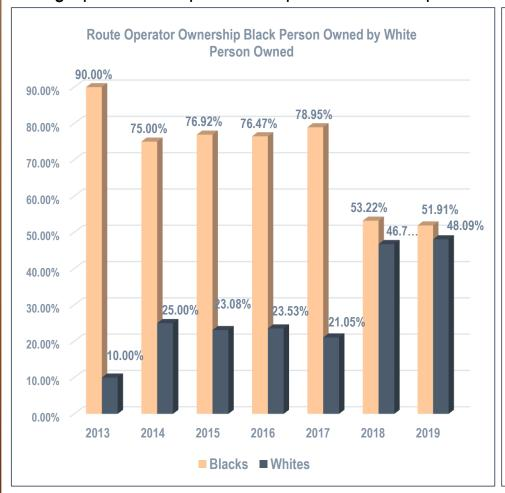
The total ownership as follows:

- White person owned 43.25%
- Black person owned 56.75%



LPM INDUSTRY: ROUTE OPERATORS OWNERSHIP STATISTICS

The graph below depicts the reported ownership statistics in the LPM industry.



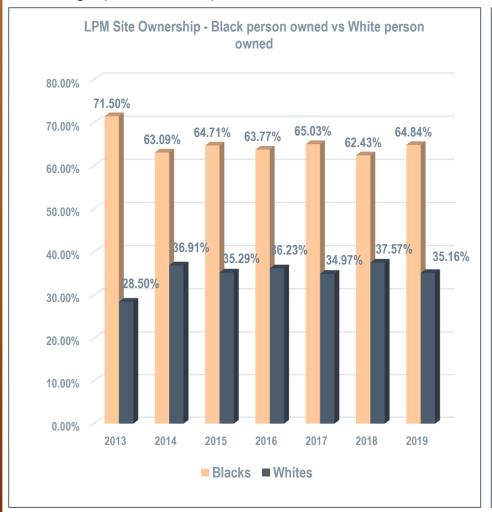
In 2018/19:

The total ownership as follows:

- White person owned 48.09%
- Black person owned 51.91%

LPM INDUSTRY: SITES OWNERSHIP STATISTICS

The graph below depicts the number of LPM sites that are owned by Black persons.



In 2018/19:

The total ownership of sites is as follows:

- White person owned 35.16%
- Black person owned 64.84%

.



BINGO INDUSTRY: OWNERSHIP STATISTICS

The graph below depicts the reported ownership statistics in the Bingo industry.



2017/2018:

The total ownership as follows:

- White person owned (acquisition) 45.74%
- Black person owned 54.26%

In 2018/19:

The total ownership as follows:

- White person owned 48.92%).
- Black person owned 51.08%

٠